

Agenda

- New Features
- □ Fixes

New Features

- ☐ Show Me Video and Show Me Graphics
- Branding Logo
- □ Copy/Paste
- ☐ Send Feedback
- Exit to Save
- A2J Navigation TF program variable
- Answer Saving Progress Indicator
- Uploader Tool
- ☐ And more...

Show Me Graphic & Video



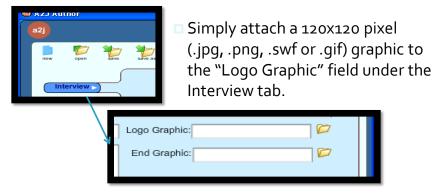


Show Me Graphic & Video


Show Me Graphic:.jpg.png.gif	Show Me Graphic Graphic: FASJGProjects/A2JAFlash\D
.swf	Show Me Video Video: FASJGProjectsVA2JNFlash\D
Show Me Video:	
□ .flv	
Option to scale to full screAbility to adjust volume a	
	Full screen

Branding Logo

□ Organizations publishing A2J Guided Interviews® can add their program's logo to the bottom right hand corner of the Interview interface.

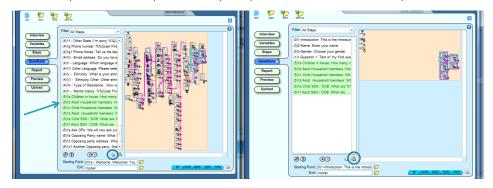


Branding Logo



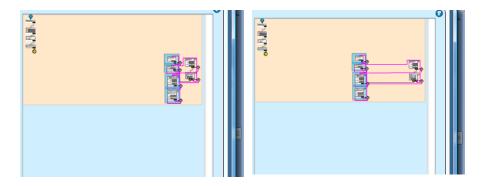
Copy/Paste

- ☐ The ability to copy/paste text from one question to another will expedite the authoring process.
 - Here's how:
 - 1. highlight the questions you want to copy, 2. select copy, 3. highlight question where you want copied questions inserted, 4. select paste



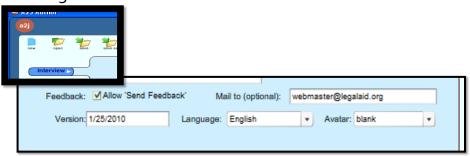
Move Multiple Questions in Flowchart

Ability to move multiple questions at a time in the flowchart
 CTRL + CLICK + DRAG



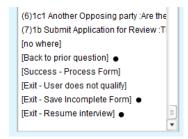
Send Feedback

- Decide whether you want the send feedback button enabled for end-users
- Decide whether you want the feedback returned to both CALI and a designated agent for your organization



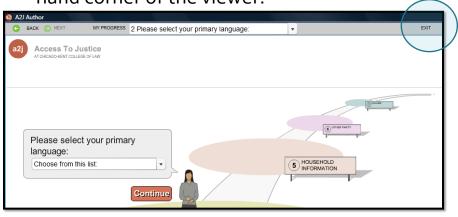
Exit to Save on LHI

- Exit button in navigation menu
 - Switches to "resume" button once selected
- Exit questions
 - Custom questions written by author
 - Identified in Question tab
 - Buttons can be set to:
 - Back to prior question
 - Exit-Save Incomplete Form
 - Exit-Resume Interview



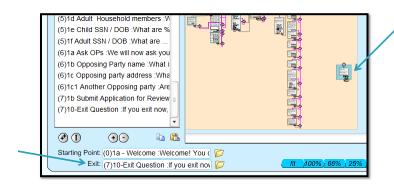
Exit Button

 The Exit button is located in the upper righthand corner of the viewer.



Setting Up the Exit

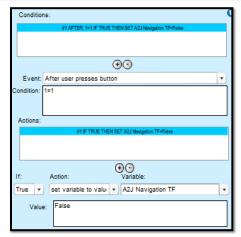
- Add an Exit Question
- Identify the Exit Question



A2J Navigation TF

- Back/Next/My Progress menu items disappear entirely upon execution of the True/False program variable: A2J Navigation TF.
 - To use, enter the following condition under the Advanced Tab to force the action of setting a variable:
 - **1=1**
 - Set Variable A2J Navigation TF to:
 - ☐ True or False, depending on whether you want the navigation buttons to appear in the menu
 - □ True = navigation turned on
 - □ False = navigation turned off

A2J Navigation TF = False



 A2J Navigation TF set to False removes the Back/Next/MyProgress navigation



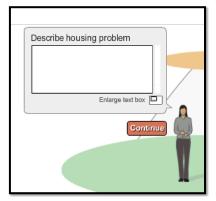
Cosmetic Changes

- Font changed to black
- Font for checkboxes and radio buttons enlarged to match the font size of question text



Long Text Field – Zoom

 End-Users can enlarge the long text field to more easily enter and edit long responses.





Answer Saving Progress Indicator

- Disables the submit button and all other menu items until the LHI server responds
- Eliminates duplicate submissions

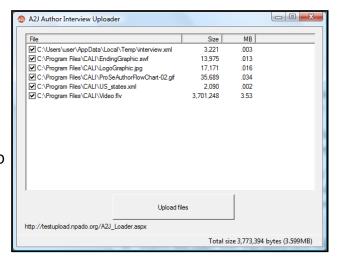
Clear Media Button

- Located under the Upload Tab
- Audio, Video, and Graphic file references deleted throughout the interview.



Uploader Tool

- A2J Author® Capacity:
 - Unlimited attachments
 - File size limit –
 100mb
- LHI Limit=16mb
- Confirms file sizes on upload



Report Options

- Color only used on titles of each section
- Report options to suppress lists and routine prompts and filter steps

Fixes

- Viewer has been fixed to support the majority of interviews affected by the larger checkbox font size
- Pasting questions now includes popup content
- Inserting a question highlights the new question
- Debug bar is hidden
- Report questions sort properly
- Changing the field type from "list" to "text" erases the file attachment reference

A2J Author Updates

- New Program Coordinator!
 - Dina Nikitaides
 Center for Access to Justice & Technology
 Chicago-Kent College of Law
 dnikitaides@kentlaw.edu or 312-906-5331
- Support for A2J Author®
 - Direct general how-to questions to the Listserv
 → docassembly@lists.lsntap.org (community & CAJT)
 - Inquiries or requests for assistance w/grants
 → Dina
 - Requests for software enhancements
 → "Send Feedback" button in the software

A2J Author® Trainings

Training Schedule for 2010:

Trainings	Thursdays at noon Eastern
New User Workshops	1 st Thursdays
Advanced User Forums	2 nd Thursdays
Online Intake Group	3 rd Thursdays